

# Portfolio Managers' Views

19 December 2022 FUND MANAGEMENT DEPARTMENT

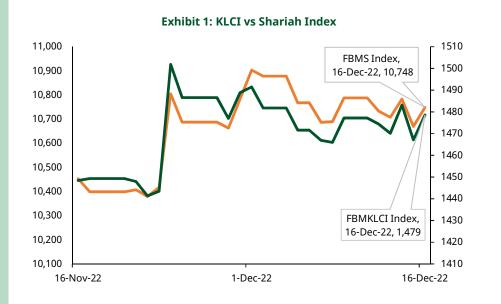
## MALAYSIA & REGIONAL

## The Week in Review (12 Dec - 16 Dec 2022) & Our Managers' Views

- **Federal Reserves (Fed):** Last week, the Fed raised rates by another 50bps to 4.5%. Moreover, the Fed also raised their 2023 terminal rate forecast from 4.6% to 5.1%. Aggressive rate hikes continue to weigh on the US and Malaysia stock markets. Given the latest Fed's statements and expectations of the economy slowing down in 2023, markets may trade range bound in the coming months.
- Palm Oil: We remain invested in the plantation sector as they offer decent dividend yields when CPO prices trade at RM4,000/ton and above. The Malaysian Palm Oil Board reported that Malaysia's palm oil inventory in Nov-22 decreased by 5% MoM to 2.3mil tons due to lower-than-expected production. We expect Malaysia's palm oil inventory to decrease further in 1Q23 due to the low production season and higher demand as China reopens.
- 2023 Brent Oil price supported at \$90/bbl: We attended a call with an oil market analyst from a top foreign brokerage firm. She forecasts that the fair value of oil is \$84/bbl, based on a mild surplus of 0.7mbpd. However, she believes actual prices will be \$90/bbl as she expects (1) the US to replenish its Strategic Petroleum Reserves and (2) OPEC to cut 400kbpd of production by Feb-23. We concur with her views and maintain our price target of \$90/bbl in 2023.
- China Tech Incentives: Reuters reported that China is prepared to offer a \$147bil incentive package for China chip firms. We believe this will incentivise further capex spending in China as they look to grow their local semiconductor ecosystem. This is positive for local tech firms that are exposed to China's front end capex market. However, we maintain our Underweight call on the sector given the high valuations and the current industry down cycle.
- Glove industry bottoming out: We attended TopGlove's investor briefing. Management guided that they expect to still make losses for 1QCY23, with recovery only to come in 3QCY23. This is predicated on a slower rate of ASP declines, low distributor inventories and lower capacity expansions by industry players. They also highlighted the rising threat of competitors from China. We are not invested in the gloves but we believe that the worst in the sector is likely behind us.
- **Valuation:** KLCI valuation increased WoW, as market volatiliy increased after the hike of Federal Reserves Rate and forecasted a higher terminal rate. We maintain our view that the KLCI continues to remain cheap at a 2022 price-earnings ratio ("PER") of 14.5x (-1.0 standard deviation, below its 5Y average of 16.1x). Price-to-book ratio and dividend yields are also attractive at 1.5x (below the 5Y average of 1.55x) and 4.1% (above its 5Y average of 3.6%).

## MALAYSIA MARKET REVIEW

Volatile market due to hawkish Fed. Defensive sectors outperformed in WTD.



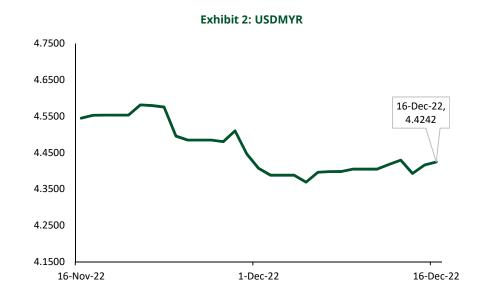


Exhibit 3: Sector Performances Week-to-Date (%)

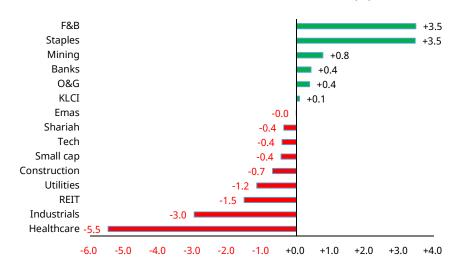
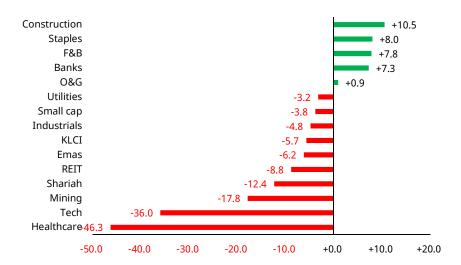


Exhibit 4: Sector Performances Year-to-Date (%)



## MALAYSIA VALUATIONS

## Malaysia remains in BUY territory

Exhibit 5: MY's Premium/Discount (%) to ASEAN & Asia (on Current PER, %)



Exhibit 7: KLCI's Price-to-Book Ratio (PBR, x)

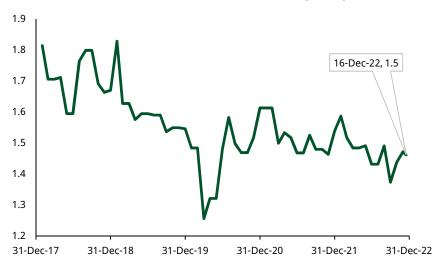


Exhibit 6: KLCI's 2022 Price-Earnings Ratio (PER, x)

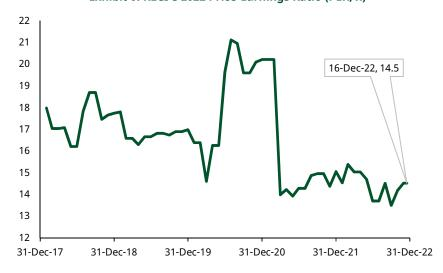
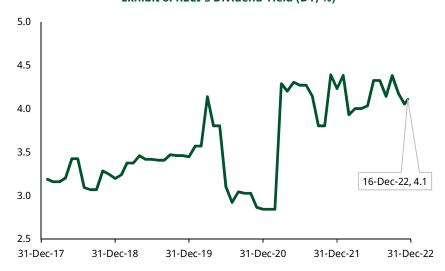


Exhibit 8: KLCI's Dividend Yield (DY, %)



Source: Bloomberg, based on consensus estimates

# **REGIONAL MARKETS REVIEW**

## India outperformed other Asia Ex-Japan countries

**Exhibit 1: Country Performances Week-to-Date (%)** 

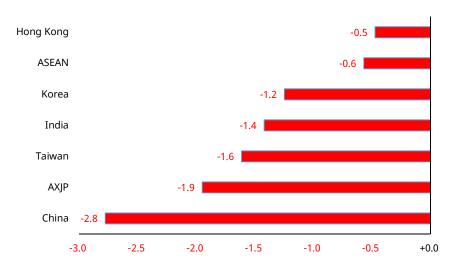


Exhibit 3: Sector Performances Week-to-Date (%)

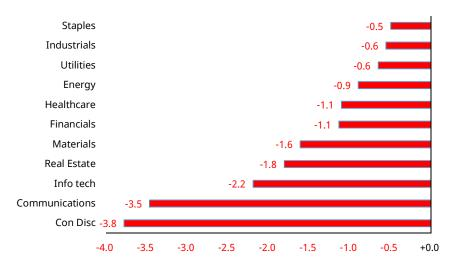
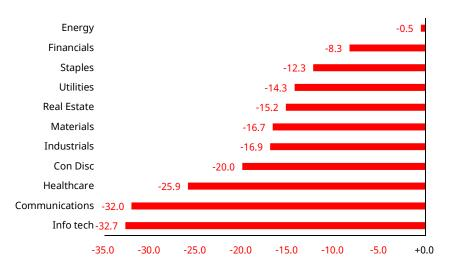


Exhibit 2: Country Performances Year-to-Date (%)



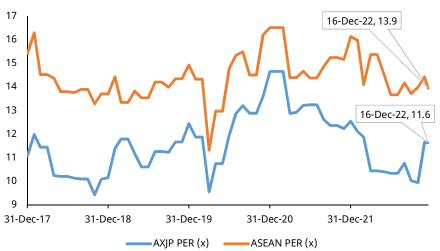
Exhibit 4: Sector Performance Year-to-Date (%)



# **REGIONAL VALUATIONS**

## Asian valuations remain attractive





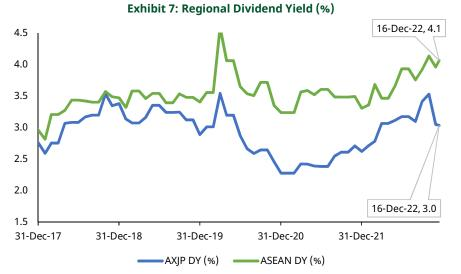


Exhibit 6: Regional Price-to-Book Ratio (x)

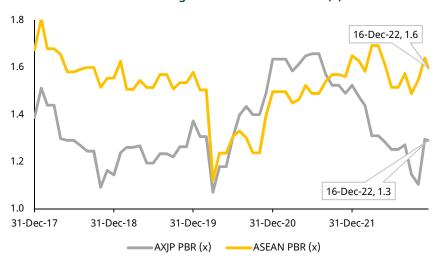
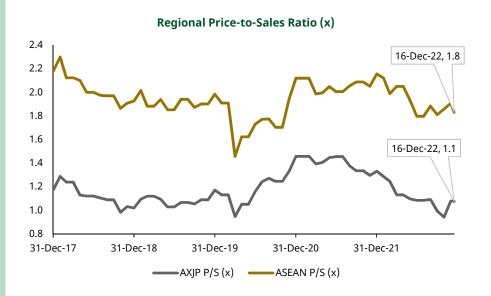


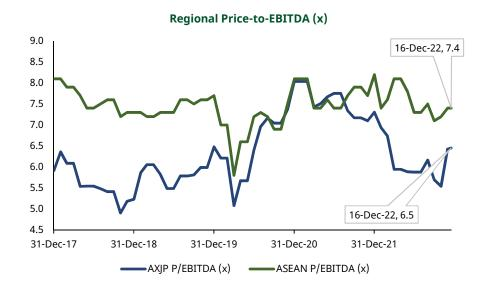
Exhibit 8: Regional Price-to-Cash Flow (x)

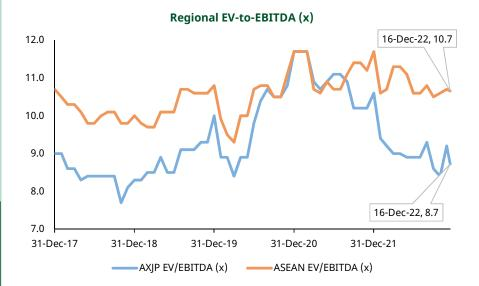


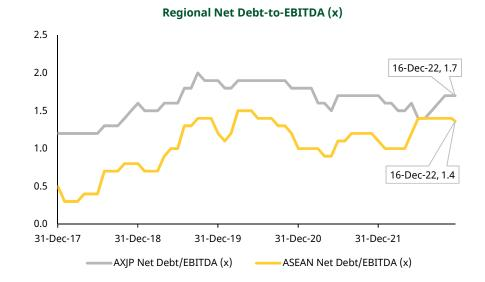
## **REGIONAL VALUATIONS**

## Asian valuations remain attractive





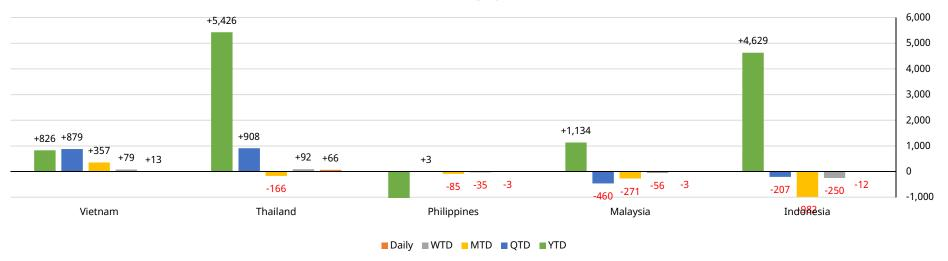




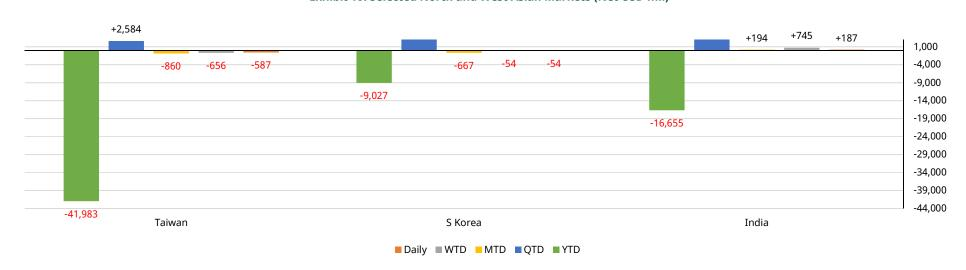
## FOREIGN FUND FLOWS

## We see rotation from ASEAN to the North Asian markets

#### **Exhibit 9: Selected ASEAN Equity Markets (Net USD mil)**



#### Exhibit 10: Selected North and West Asian Markets (Net USD mil)



#### กร

## DISCLAIMER

This document is prepared for general circulation and for information purposes only and under no circumstances should it be considered or intended as an offer to sell or a solicitation of an offer to buy the securities referred to herein. Investors should note that values of such securities, if any, may fluctuate and that each security's price or value may rise or fall. Opinions or recommendations contained herein are in form of technical ratings and fundamental ratings. Fundamental ratings include various financial data from the income statement, balance sheet, and cash flow statement items such as sales, profit, all important ratios, cash flows, working capital, cash conversion cycle and etc. over the past quarters and years. Technical ratings may differ from fundamental ratings as technical valuations apply different methodologies and are purely based on price and volume-related information extracted from the relevant jurisdiction's stock exchange in the equity analysis. Accordingly, investors' returns may be less than the original sum invested. Past performance is not indicative of future performance. This document is not intended to provide personal investment advice and does not take into account the specific investment objectives, the financial situation and the particular needs of persons who may receive or read this document. Investors should therefore seek financial, legal and other advice regarding the appropriateness of investing in any securities or the investment strategies discussed or recommended in this document. The information contained herein has been obtained from sources believed to be reliable but such sources have not been independently verified by Astute Fund Management Berhad ("AFMB") (formerly known as Apex Investment Services Berhad) and consequently no representation is made as to the accuracy or completeness of this document by AFMB and it should not be relied upon as such. Accordingly, AFMB and its officers, directors, associates, connected parties and/or employees (collectively, "Representatives") shall not be liable for any direct, indirect or consequential losses or damages that may arise from the use or reliance of this document. Any information, opinions or recommendations contained herein are subject to change at any time, without prior notice. This document may contain forward-looking statements which are often but not always identified by the use of words such as " anticipate", "believe", "estimate", intend", "plan", " expect", "forecast", "predict" and "project" and statements that an event or result "may", "will", "can", "should", "could " or "might" occur or be achieved and other similar expressions. Such forward-looking statements are based on assumptions made and information currently available to us and are subject to certain risks and uncertainties that could cause the actual results to differ materially from those expressed in any forward-looking statements. Readers are cautioned not to place undue relevance on these forward looking statements. AFMB expressly disclaims any obligation to update or revise any such forward-looking statements to reflect new information, events or circumstances after the date of this publication or to reflect the occurrence of unanticipated events. AFMB and its officers, directors and employees, including persons involved in the preparation or issuance of this document, may, to the extent permitted by law, from time to time participate or invest in financing transactions with the issuer(s) of the securities mentioned in this document, perform services for or solicit business from such issuers, and/or have a position or holding, or other material interest or effect transactions, in such securities or options thereon, or other investments related thereto. In addition, it may make markets in the securities mentioned in the material presented in this document. One or more directors, officers and/or employees of AFMB may be a director of the issuers of the securities mentioned in this document to the extent permitted by law. This document is prepared for the use of AFMB clients, consultants or Representatives and may not be reproduced, altered in any way, transmitted to, copied or distributed to any other party in whole or in part in any form or manner without the prior express written consent of AFMB. AFMB and its Representatives accepts no liability whatsoever for the actions of third parties in this respect. This document is not directed to or intended for distribution to or use by any person or entity who is a citizen or resident of or located in any locality, state, country or other jurisdiction where such distribution, publication, availability or use would be contrary to law or regulation. This document is for distribution only under such circumstances as may be permitted by applicable law. The securities described herein may not be eligible for sale in all jurisdictions or to certain categories of investors. Without prejudice to the foregoing, the reader is to note that additional disclaimers, warnings or qualifications may apply based on geographical location of the person or entity receiving this document.

This document has not been reviewed by the Securities Commission Malaysia ("SC"), Federation of Investment Managers Malaysia ("FIMM") and Employees Provident Fund ("EPF"). The SC, FIMM and EPF are not liable for this document and are not in any way associated with this document. The SC, FIMM and EPF are not responsible for the contents herein and do not make any representation on the accuracy or completeness of this document, either in whole or in part.

Data, charts and news sources are derived from Bloomberg. Portfolio Managers' Views are from Astute Fund Management Berhad.